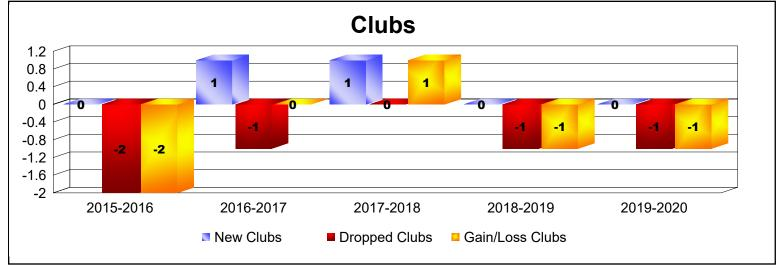
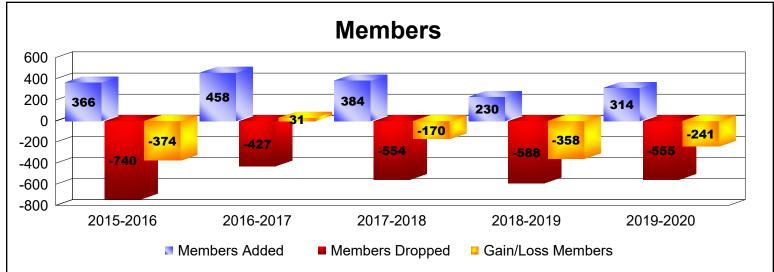
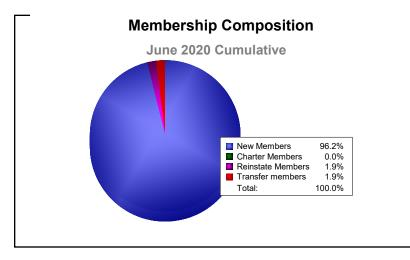
District 334 D

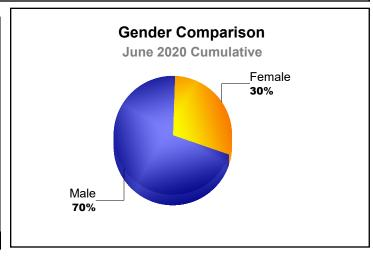
As of June 2020 Cumulative

Year	New Clubs	Dropped Clubs	Gain/ Loss Clubs	New Members	Charter Members	Reinstate Members	Transfer Members	Total Member Added	Total Members Dropped	Gain/ Loss Members
2015-2016	0	-2	-2	359	0	6	1	366	-740	-374
2016-2017	1	-1	0	417	28	9	4	458	-427	31
2017-2018	1	0	1	357	21	2	4	384	-554	-170
2018-2019	0	-1	-1	226	0	3	1	230	-588	-358
2019-2020	0	-1	-1	302	0	6	6	314	-555	-241
Average	0	-1	-1	332	10	5	3	350	-573	-222









MBR0065 Page 1 of 1 7/7/2020 3:43:57AM